3RT1034-1AP00 Page 1

SIEMENS

Product data sheet 3RT1034-1AP00

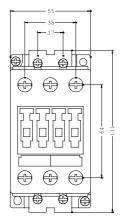


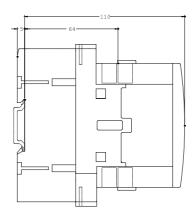
CONTACTOR, AC-3 15 KW/400 V, AC 230 V, 50 HZ, 3-POLE, SIZE S2, SCREW CONNECTION

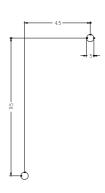
| General details: | | |
|--|--------------|--|
| Size of the contactor | S2 | |
| Number of poles | 3 | |
| Control circuit: | | |
| Design of activation of the operating mechanism | conventional | |
| Type of voltage | AC | |
| Control supply voltage | | |
| • at 50 Hz / for AC / rated value / minimum | 230 V | |
| • at 50 Hz / for AC / rated value / maximum | 230 V | |
| Supply voltage frequency / for auxiliary and control current circuit / rated value | | |
| • minimum | 50 Hz | |
| • maximum | 50 Hz | |
| Main circuit: | | |
| Number of NC contacts / for main contacts | 0 | |
| Number of NO contacts / for main contacts | 3 | |
| Operating current | | |
| • at AC-3 / at 400 V / rated value | 32 A | |
| • at AC-1 / at 400 V / rated value | 50 A | |

3RT1034-1AP00 Page 2

| Service power | |
|---|--|
| • at AC-3 / at 400 V / rated value | 15 kW |
| • at AC-1 / at 400 V / rated value | 31 kW |
| Auxiliary circuit: | |
| Number of NO contacts / for auxiliary contact | 0 |
| Number of NC contacts / for auxiliary contact | 0 |
| Connection type: | |
| Design of the electrical connection / for main current circuit | screw-type terminals |
| Design of the electrical connection / for auxiliary and control current circuit | screw-type terminals |
| Mounting/fixing: | |
| Type of fixing/fixation | screw and snap-on mounting onto 35 mm standard mounting rail according to DIN EN 50022 |
| Series installation | Yes |







last change: 10/31/2006

3RT1034-1AP00 Page 3

Technical Assistance:

Telephone: +49 (0) 911-895-5900 (8°° - 17°° CET)

Fax: +49 (0) 911-895-5907

E-Mail: technical-assistance@siemens.com

Internet: www.siemens.de/lowvoltage/technical-assistance