Product data sheet



CAPACITY ICU=55KA / 415 V AC 3 POLE, LINE PROTECTION OVERCURRENT RELEASE TM, LI IN=40A, RATED CURRENT IR=32-40A, OVERLOAD II=600A, SHORT-CIRCUIT WITHOUT AUXILIARY RELEASE WITHOUT AUXILIARY/ALARM SWITCH

CIRCUIT-BREAKER VL160X N STANDARD BREAKING

P			

General technical data:				
Number of poles		3		
Design of the overcurrent release		TM		
Acceptability for application		system protection		
Electrical operating cycles as operating time / typical		10,000		
Mechanical operating cycles as operating time / typical		20,000		
Active power loss / maximum	W	70		
Product component				
auxiliary switch		No		
Voltage trigger		No		
undervoltage release mechanism		No		
undervoltage release with leading contact		No		
Product function				
of the thermal overload release		adjustable		
ground-fault protection		No		
• for zero conductors / short-circuit and overload protection		No		
overload protection		Yes		
Operating cycles / maximum	1/s	120		
Protection class IP		IP20		

Protective function of the overcurrent release		Ц
Impulse voltage resistance / rated value	kV	8
Ambient temperature		
during operating	°C	0 70
during storage	°C	-40 +80
Main circuit:		
Insulation voltage / for AC / rated value	V	800
Operating frequency		
• 1 / rated value	Hz	50
• 2 / rated value	Hz	60
Reference code		
 according to DIN 40719 extended according to IEC 204-2 / according to IEC 750 		Q
according to DIN EN 61346-2		Q
Operating voltage / for main circuit		
• at 50 Hz / with AC		
• maximum	V	690
• at 60 Hz / with AC		
• maximum	V	690
Operating voltage / for main current circuit / for DC		
• maximum	V	500
Operating current		
• at 40 °C / rated value	Α	40
• at 50 °C / rated value	Α	40
• at 60 °C / rated value	Α	37.2
• at 70 °C / rated value	Α	34.4
Continuous current / rated value	Α	40
Derating temperature / for the rated value of the continuous current	°C	50
Auxiliary circuit:		
Number of NC contacts / for auxiliary contacts		0
Number of NO contacts / for auxiliary contacts		0
Short-circuit:		
Adjustable response current		
of the current-dependent overload release	Α	32 40
of the non-delayed short-circuit release	Α	600 600
Breaking capacity limit short-circuit current (lcu) / at 415 V / rated value	kA	55

Installation/mounting/dimensions:			
Mounting type		fixed mounting	
Height	mm	157.5	
Width	mm	104.5	
Depth	mm	106.5	

Connections:			
Arrangement of electrical connectors / for main current circuit		front side	
Design of the electrical connection / for main current circuit		box terminals	
Type of the connectable conductor cross-section			
• for main contacts			
• solid		2.5 95 mm²	
• stranded		2.5 95 mm²	
• for auxiliary contacts			
• solid		0.75 1.5 mm²	
• finely stranded / with conductor end processing		0,75 1.0 mm²	

Certificates/approvals:

General Product Approval Declaration of Test Certificates Conformity



KTL

TSE



Special Test Certificate

Shipping Approval













Shipping Approval

other



Confirmation

other

Environmental Confirmations

Further information:

Information- and Downloadcenter (Catalogs, Brochures,...)

http://www.siemens.com/lowvoltage/catalogs

Industry Mall (Online ordering system)

https://eb.automation.siemens.com/mall/en/WW/Catalog/Product/3VL1704-1DD33-0AA0

Service&Support (Manuals, Certificates, Characteristics, FAQs,...)

http://support.automation.siemens.com/WW/view/en/3VL1704-1DD33-0AA0/all

Image database (product images, 2D dimension drawings, 3D models, device circuit diagrams, ...)

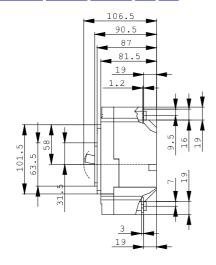
 $\underline{\text{http://www.automation.siemens.com/bilddb/cax_en.aspx?mlfb=3VL1704-1DD33-0AA0}}$

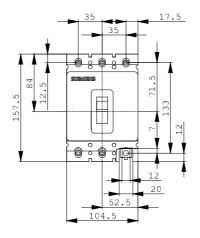
CAx-Online-Generator

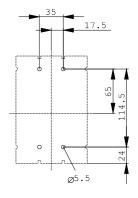
http://www.siemens.com/cax

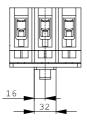
Tender specifications

Datanorm GAEB81 GAEB83 RTF TXT









last change: Jun 16, 2014