Product data sheet



CIRCUIT-BREAKER VL160X N STANDARD BREAKING CAPACITY ICU=55KA / 415 V AC 3 POLE, LINE PROTECTION OVERCURRENT RELEASE TM, LI IN=160A, RATED CURRENT IR=125-160A, OVERLOAD II=1500A, SHORT-CIRCUIT WITHOUT AUXILIARY RELEASE WITHOUT AUXILIARY/ALARM SWITCH

Similar to image

General technical data:		
Number of poles		3
Design of the overcurrent release		ТМ
Acceptability for application		system protection
Electrical operating cycles as operating time / typical		10,000
Mechanical operating cycles as operating time / typical		20,000
Active power loss / maximum	W	70
Product component		
auxiliary switch		No
Voltage trigger		No
undervoltage release mechanism		No
undervoltage release with leading contact		No
Product function		
of the thermal overload release		adjustable
ground-fault protection		No
• for zero conductors / short-circuit and overload protection		No
overload protection		Yes
Operating cycles / maximum	1/s	120
Protection class IP		IP20

Protective function of the overcurrent release		LI
Impulse voltage resistance / rated value	kV	8
Ambient temperature		
during operating	°C	0 70
during storage	°C	-40 +80
Main circuit:		
Insulation voltage / for AC / rated value	V	800
Operating frequency		
• 1 / rated value	Hz	50
• 2 / rated value	Hz	60
Reference code		
 according to DIN 40719 extended according to IEC 204-2 / according to IEC 750 		Q
according to DIN EN 61346-2		Q
Operating voltage / for main circuit		
• at 50 Hz / with AC		
• maximum	V	690
• at 60 Hz / with AC		
• maximum	V	690
Operating voltage / for main current circuit / for DC		
• maximum	V	500
Operating current		
• at 40 °C / rated value	Α	160
• at 50 °C / rated value	Α	160
• at 60 °C / rated value	Α	148.8
• at 70 °C / rated value	Α	137.6
Continuous current / rated value	Α	160
Derating temperature / for the rated value of the continuous current	°C	50
Auxiliary circuit:		
Number of NC contacts / for auxiliary contacts		0
Number of NO contacts / for auxiliary contacts		0
Short-circuit:		
Adjustable response current		
of the current-dependent overload release	Α	128 160
of the non-delayed short-circuit release	Α	1,500 1,500
Breaking capacity limit short-circuit current (lcu) / at 415 V / rated value	kA	55

Installation/mounting/dimensions:				
Mounting type		fixed mounting		
Height	mm	157.5		
Width	mm	104.5		
Depth	mm	106.5		

Connections:				
Arrangement of electrical connectors / for main current circuit		front side		
Design of the electrical connection / for main current circuit		box terminals		
Type of the connectable conductor cross-section				
for main contacts				
• solid		2.5 95 mm²		
• stranded		2.5 95 mm²		
for auxiliary contacts				
• solid		0.75 1.5 mm²		
 finely stranded / with conductor end processing 		0,75 1.0 mm²		

Certificates/approvals:

General Product Approval Declaration of Conformity Test Certificates



KTL

TSE



Special Test Certificate

Shipping Approval













Shipping Approval

other



Confirmation

other

Environmental Confirmations

Further information:

Information- and Downloadcenter (Catalogs, Brochures,...)

http://www.siemens.com/lowvoltage/catalogs

Industry Mall (Online ordering system)

https://eb.automation.siemens.com/mall/en/WW/Catalog/Product/3VL1716-1DD33-0AA0

Service&Support (Manuals, Certificates, Characteristics, FAQs,...)

http://support.automation.siemens.com/WW/view/en/3VL1716-1DD33-0AA0/all

Image database (product images, 2D dimension drawings, 3D models, device circuit diagrams, ...)

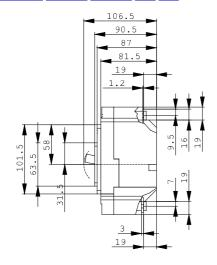
 $\underline{\text{http://www.automation.siemens.com/bilddb/cax_en.aspx?mlfb=3VL1716-1DD33-0AA0}}$

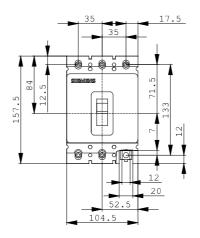
CAx-Online-Generator

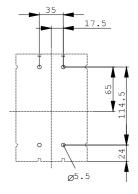
http://www.siemens.com/cax

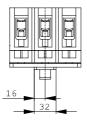
Tender specifications

Datanorm GAEB81 GAEB83 RTF TXT









last change: Jun 16, 2014